

eRAD RIS

RELEASE ANNOUNCEMENT

Build 4.2023.036

UPDATED JUNE 6, 2023

TABLE OF CONTENTS

Summar	y 2
Re	elease Announcement
Ne	ew Features 2
Re	esolved Issues
Featur	e Details3
Insu	rance Eligibility 3
	eature #33041 – Enhanced user messaging when insurance out-of-pocket maximum s reached
	eature #33186 – Enhanced user warnings when a requested Location and Carrier ombination is not allowed
Insu	rance Management
	eature #32649 – TOS Payment: Configurable Order of Operations for applying eductible/Copay based on Payer ID or Carrier

PUBLICATION HISTORY

	Revision	Author	Description
	June 6, 2023	Kevin Brooks, Michelle Mahabir / Hilary Saltmarsh	Commercial release.
l		/ I illar y Sattifiar Sir	

SUMMARY

Release Announcement

This release of ERAD RIS 4.2023.036 introduces messaging and calculation enhancements to Insurance Eligibility.

New Features

This release introduces the following features and enhancements:

Category	Redmine #	Subject	Description
Insurance Eligibility	33041	Enhanced user messaging when insurance out-of-pocket maximum is reached	This enhancement to Insurance Eligibility provides more visible messaging to the end user when the patient's out-of-pocket maximum has been reached via the Insurance Eligibility Tool Tip and Patient Insurance Policies dialog.
Insurance Eligibility	33186	Enhanced user warnings when a requested Location and Carrier combination is not allowed	This enhancement to Insurance Eligibility introduces the ability to create validation rules based on the most recent active eligibility response, such as allowing the scheduling workflow to either alert or prevent the user from scheduling when a Location and Carrier combination is not a valid selection.
Insurance Management	32649	TOS Payment: Configurable Order of Operations for applying Deductible/Copay based on Payer ID or Carrier	This enhancement to Insurance Management introduces the ability to configure the amount to collect calculation behavior to specify the order in which copay and deductible are applied.

SORTED BY CATEGORY AND REDMINE

Resolved Issues

This release resolves the following issues:

Category	Redmine #	Subject
1		Resolved Insurance Eligibility issue that was causing the RIS UI to loop when Carrier switching via Warnings would conflict with Carrier switching via the AI.
Insurance Eligibility	33275	Resolved Insurance Eligibility issue that was causing the Eligibility Shield to present the incorrect icon for invalid insurance returns.

SORTED BY CATEGORY AND REDMINE

FEATURE DETAILS

Insurance Eligibility

Feature #33041 - Enhanced user messaging when insurance out-ofpocket maximum is reached

Summary

This enhancement to Insurance Eligibility provides more visible messaging to the end user when the patient's out-of-pocket maximum has been reached via the Insurance Eligibility Tool Tip and Patient Insurance Policies dialog.

Feature Description

Previously, the Insurance Eligibility Details via the Manage Policies shield would have to be reviewed to locate information regarding the patient's out-of-pocket maximum.

With this change, when the out-of-pocket maximum is reached a message will be displayed via the Eligibility shield on the tool tip and in the Patient Insurance Policies dialog.



Configuration Instructions

No System Administrator actions are necessary to enable this feature.

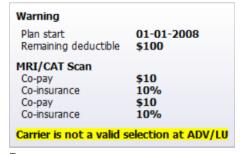
Feature #33186 - Enhanced user warnings when a requested Location and Carrier combination is not allowed

Summary

This enhancement to Insurance Eligibility introduces the ability to create validation rules based on the most recent active eligibility response, such as allowing the scheduling workflow to either alert or prevent the user from scheduling when a Location and Carrier combination is not a valid selection.

Background

Previously, although the scheduling workflow would alert users that a site and carrier combination was inappropriate, the desire was to have a more visible ("toast") message appear, or to prevent scheduling from proceeding altogether when they attempted to schedule.



EXISTING WARNINGS WERE NOT VISIBLE ENOUGH TO USERS.

Feature Description

With this change, a validation rule can now be created to either display a warning dialog message when scheduling, or display the dialog and prevent scheduling from proceeding whenever the Location and Carrier combination is not a valid selection.

The configuration section below provides the specifics for implementing this particular validation rule.

However, this is only one example of the possibilities that are now available with this change to validation rules.

Validation rules may now be created that are based on the most recent active eligibility response. A new _active_flag field was added to the the c_eligibility_response table, which allows RIS administrators to properly write validation rules against the current eligibility response. Previous to this the validation rules against the eligibility response could have matched the response from when the screen was opened or before the most resent carrier change.

Now rules can be written in RIS to where:

```
AdditionalRowFilter: _active_flag = 'Y'
ExpressionFilter: warning like '%<text shown int he eligibility response warning>%'
Or just using the expression filter:
```

```
ExpressionFilter: warning like '%<text shown int he eligibility response warning>%'
and active flag = 'Y'
```

Other valuation rules are possible. For example, a rule to warn the users with a popup before saving a screen that has an eligibility response of failed. Failed is any eligibility response with an internal_status of 2 or 4:

```
ExpressionFilter: interanl_status in (2,4) and _active_flag = 'Y'
```

Configuration Instructions

System Administrators must complete the following actions to enable this feature:

Validation Rules

To create a validation rule that alerts the user earlier in the workflow when a Location and Carrier combination is not a valid selection:

Create a validation rule with as follows:

~	Data Mapping	
	DataSetName	Visit
	DataTableName	c_eligibility_response
	FieldName	(ComputedExpression)
~	General	
	ActiveFlag	True
	AlertType	PreventSave
	IgnoreNulls	True
	MessageTemplate	Carrier selection is not valid in the scheduled location.
	Name	CarrierInvalidLocationAtSelection
	Negated	True
	PracticeCode	
	ValidatorType	RangeValidator
~	Misc	
	EntLibValidator	
~	Misc Parameters	
	AdditionalRowFilter	_active_flag = 'Y'
	DefaultValue	
	DomainMembers	
	RegexPattern	
~	Range Parameters	
	LowerBound	1
	LowerBoundUnit	None
	UpperBound	1111
	UpperBoundUnit	None
~	Status Filters	
	IntendedUIAction	
	OnOrAfterStatus	
~	Table Expressions	
	Expression	count(eligibility_request_key)
	ExpressionFilter	warning like '%Carrier is not a valid selection at%' AND _active_flag = 'Y'

Insurance Management

Feature #32649 - TOS Payment: Configurable Order of Operations for applying Deductible/Copay based on Payer ID or Carrier

Summary

This enhancement to Insurance Management introduces the ability to configure the amount to collect calculation behavior to specify the order in which copay and deductible are applied.

Background

The order in which deductible and copay are applied impacts the calculation of the amount the patient owes.

Previously, when determining the Amount to Collect, the inconsistent order in which insurance payers process these components was causing variances when reporting on the time-of-service payments within RIS.

Feature Description

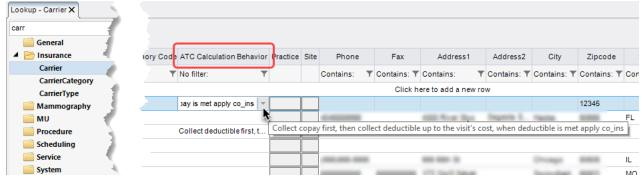
With these changes, the order of operations for the calculation of the Deductible and Copay components will be consistent. As a result, Time of Service reporting will become more accurate with fewer reportable variances.

A new ATC Calculation Behavior column has been added to the AvailityPayers, EligiblePayers, and Carrier lookup tables. Note the column functionally differs from Payer ID to Carrier.

Carrier

The Carrier lookup's new ATC Calculation Behavior column dropdown menu displays the following options:

- Collect copay first, then collect deductible up to the visit's cost,
 when deductible is met apply co-insurance
- Collect deductible first, then collect copay up to the visit's cost, when deductible is met apply co-insurance

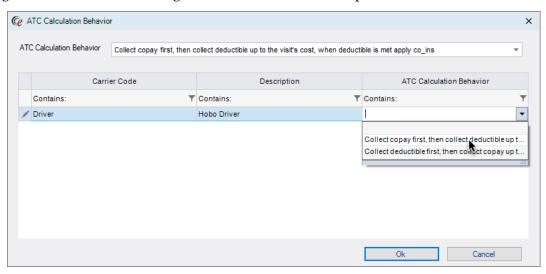


USE THE TOOLTIP TO REVIEW THE FULL TEXT OF THE FIELD.

Availity and Eligible Payers

The AvailityPayers and EligiblePayers lookup's new ATC Calculation Behavior column opens a dialog box with the same values as the Carrier table.

Additionally, the dialog box contains a grid displaying the Carriers associated to that particular Payer ID, and allowing the Amount to Collect configuration to be overridden on a per-carrier basis.



Configuration Instructions

System Administrators must complete the following actions to enable this feature:

RIS Client

Changes AvailityPayers, EligiblePayers & Carrier Lookup Tables

• Configure the ATC Calculation Behavior column and overrides as desired for all three tables.